Index For "Interior" Section

Click on page numbers to the right of the description to jump you to that specific page.

Symbols
55'-57' Chevy Brake Pedal Pads
A
Adjustable Seat Tracks
В
Banjo Steering Wheels       .95         Boots       .90, 103         Brake       .103         Pedal       .111         Pad Mount       .111         Pads       .108-111         Trim       .90
C
Column       94         Drops       91         Shifter Knobs       94         Trim       90         Columns       92, 93         Courtesy Lights       114         Cup Holders       103
D
Dash Knobs       101         Dimmer Switch Pads       108-110         Dome Lights       114         Door       107         Handle Regulators       107         Handles, Inside       105-107         Lock Knobs       100         Pulls       107         Release Kits       107
E
Emergency         103           Brake Boots         94           Escutcheons         106
F
Face Nuts         100           Floor Mounts         90, 91

$\mathbf{G}$
Gear Shift Indicators94
Н
Headlight Switches100
Horn Wire98
<b>Horn Buttons</b> 95, 96, 99, 100
I
Ignition Switches100
Inside
Door Handles 105-107
Rear-View Mirrors104
<b>Insulation</b> 102
Acoustic102
Adhesive102
Tape102
Interior Lights114
M
Mirrors, Inside104
R
Rear-View Mirrors104
S
Seat
Belt
Anchor Covers113
Anchor Plates
Retractors
Belts
Risers 113
Tracks
Shifter Boots
Shifters
Shift Indicators94
Sound Deadener
Steering
Column
Boots90
Dress-Up Kits94
Drops91
Floor Mounts90, 91
Trim90
Columns
Wheel
Adapters98, 99, 111
Horn Buttons96, 99
Wheels95-97
Swivel Column Drops91

Tape 102108-111Throttle Pedals108-111Tilt Levers94Transmission Shifters92Turn Signal Levers94
U
Universal Dash Knobs100, 101
V
Vent Cranks105
W
Wheels, Steering95, 97 Window Cranks105, 106 Windshield Wiper Switches100



#### Column Floor Mount



Steel adjustable floor mount simply clamps around column and secures to the toe boards. Column clamp will pivot on floor mounting ears for easy installation.

1-3/4" Diameter Columns	IDI I4030\$27.95
2" Diameter Columns	IDI I4130\$27.95
2-1/4" Diameter Columns	IDI 14230 \$27.95



#### **Column Floor Mount & Trim Boot**

#### Swivel "Ball" Column Floor Mount




The unique feature of the swivel ball column floor mount is that is looks attractive on both the interior and engine compartment side of the firewall. Column mount measures 4" O.D. and the assembly is not "split" so the column will have to be inserted through the mount for installation. Allows 27° angle through floorboard. Available for the 1-3/4" columns by special order. Polished finish.

2" Column	IDI I4155P	\$114.95
2-1/4" Column	IDI I4255P	\$114.95

# **Split Aluminum Column Floor Mounts**



"Ball & socket" for easy alignment of column through firewall and seals out engine compartment. Flat edges to allow for extra clearance for either



brake pedal or bend line at angled toe-board to vertical firewall. Allows up to 15° column angle through floor. Recessed mounting hardware included. 4-3/8" diameter across the rounded X 3-1/2" across the flats. Polished.

	2" Diameter Column	PRR 4822	\$59.95
J	2-1/4" Diameter Column	PRR 4827	\$59.95

# **Steering Column Trim**



**Stroother** Machined aluminum trim circle is split-n-pinned so installation is possible without removing column. Rubber seal accommodates columns from 1-3/4" to 2", may be trimmed for larger columns. Trim ring measures 4-13/16" outside diameter and is machine satin finish.

Steering Column Trim.......STW B03.......\$41.95

#### Oval Brake / Clutch Trim



**StreetWorks** Trim is split-n-pinned so installation is easy without removal of pedal assembly. Measures 2-1/4" outside diameter with 5/8" X 1-1/8" slot and is in machine satin finish. Stainless countersunk screws included.



Order Toll Free: 1-800-495-3904 **Tech. & Info. Line: 1-972-495-1557** 

# **Swivel Aluminum Column Drops**

#### Measured From Top To Center of Column Hole - Available in 1" Steps From 2" to 7"


Machined from billet aluminum these column drops have a smooth face and rounded edges. They feature a swivel

top making them easy to mount to your dash. Column drops for GM column paperson feature cutouts for ignition switch and headlight switch rods (if column is UNIVERSAL COMPANY, II



equipped) and cutout for turn signal wires. All drops listed are in polished finish, paintable 

Column Dia.	2" Drop		3" Drop	4" Drop	5" Drop	6" Drop
1-3/4"	911172	•••••	.911173 .	 911174	 .911175 .	 . 911176
2"	911202		.911203 .	 911204	 . 911205 .	 . 911206
2-1/4"	911222		.911223.	 911224	 .911225.	 . 911226
2-3/8" (GM)	N/A,		. 911233 .	 911234.,	 N/A	 N/A



# **Open Design Swivel Aluminum Column Drops**

Measured From Top To Center Of Hole - Available in 1" Steps From 3" to 7"

Finely detailed drops feature the center cut out from the center and machined to appear as two round stock bars holding the column from the dash. Drops UNIVERSAL COMPANY, INC. feature swivel top to allow for easy, instant alignment of column angle to dash mounting. All

drops listed are in polished finish, paintable finish dr				
<b>Column Dia.</b> 1-3/4"	4" Drop	5" Drop		6" Drop
1-3/4"	913174	 .913175.		913176
2"				
2-1/4"	913224.,	 .913225.	ļ	913226



# **Swivel Aluminum Column Drops**

Measured From Top To Center Of Hole - Available in 1" Steps From 2-1/2" to 5-1/2"

Billet Specialties column drops feature swivel mounting top to make mounting easier. Drops features solid/filled design with square edges. All are perfectly polished.



Any size, any length \$69.95

Column Dia. **2-1/2" Drop** 

4-1/2" Drop





# '55-'57 Chevy Column Floor Mount

Bolt-in column floor mount attaches with two existing bolt holes in firewall. Manufactured from premium billet aluminum with swivel column attachment for easy alignment of column through floor. Fits 2" diameter column tube. Stainless button head hardware included. Adjustable column ring is polished, mounting plate is standard mill aluminum finish.



# **Econo '55-'57 Chevy Floor Mount**

Steel bracket uses stock holes in toe board. Column lays against steel strap and clamp holds the two together.


Fax Number: 972-495-0057





Ninety One

#### **Ididit** Column Measurments



<u>ALL</u> *Ididit* universal columns measure from the very end of the output spline to the end of the large diameter portion where the steering wheel adapter meets. Do not include the short spline extension that the adapter fits on to.

## **Classic Steering Columns**



#### 1-3/4" Tube diameter – 3/4"-36 Spline



The Classic style steering column has that great 40's look. This straight column is sleek and cool with its stylish head and smaller tube diameter. It is available in plain paintable steel, chrome or black powder coated and features turn signals, four way flashers and horn. Any steering wheel adapter for '69-'94 GM columns will fit.

		<b>Chrome Steel</b>	
28"	1011280010\$319.95	1011280020 \$434.95	\$434.95
30"			
32"	·		·
35"		·	·

## **Universal Tilt Steering Columns**



#### Steel 2" Tube, 1"-DD Output / Aluminum Columns Avialable

Universal columns have 5 position tilt, self canceling turn signals, 4 way flashers, horn wiring and column dress up kit for turn signal lever, tilt lever and emergency flasher button. Columns use GM internals with the industry standard GM 3-7/8" long turn signal plug installed on the turn signal wires coming from the column. Fits wheel adapters for '69-'94 GM applications.

	Plain Steel	Chrome Steel	Black Powder Coated		
28"	1120280010 \$369.95	1120280020 \$484.95	\$484.95		
30"	1120300010\$369.95	1120300020 \$484.95	\$484.95		
32"			The state of the s		
35"	·				
	(				

# **Universal Tilt & Shift Steering Columns**



#### Steel 2-1/4" Tube, 1"-DD Output / Aluminum Available

Shift arm at the base of the column is adjustable and removable so that installation is easy without odd shaped holes through firewall. This adjustable position arm makes getting shift linkage adjusted easier and fits *Kugel* or *Lokar* column shift linkage kits. Columns also feature 5 position tilt, self canceling turn signals, 4 way flashers, horn wiring and includes aluminum/stainless column dress up kit for

turn signal, tilt lever and emergency flasher button. Uses GM internals with the industry standard GM 3-7/8" long turn signal plug and use steering wheel adapters for '69-'94 GM applications.

	Plain Steel	Chrome Steel	<b>Black Powder Coated</b>		
28"	1130280010\$564.95	1130280020 \$739.95	\$739.95		
30"	1130300010 \$564.95		\$739.95		
33"			· ·		
35"					



Order Toll Free: 1-800-495-3904 Tech. & Info. Line: 1-972-495-1557

# **Retrofit Series Steering Columns**

Columns for Specific Make & Model Cars and Trucks Many More Applications Available - Check Our Web Site

Columns listed in this section have unique features which make them specific to replace the original steering column for these applications. Most applications are as close to bolt in installations as possible and assume that the firewall and dash have not been modified from their original state. These columns are based off of '67-'94 GM internals so an aftermarket wheel with adapter will



be required but the gripping surface of the new wheel will be close to the gripping surface of the original column & wheel assembly in most installations. Additional accessories such as harness adapters, universals and shafting will be required depending on your application.

will be required depending on your application.	Black		
Tilt Columns (No Shift)	Plain Steel	Chrome Steel	<b>Powder Coated</b>
'57 Chevy	\$379.95	 \$499.95	 \$499.95
'67-'68 Camaro/Firebird	\$399.95	 \$524.95	 \$524.95
'67-'68 Chevelle, El Camino, GTO	\$399.95	 \$524.95	 \$524.95
'63-'64 Impala			
'62-'66 Chevy II	\$399.95	 \$524.95	 \$524.95
'69-'73 Nova (W/Ignition)			
'65-'66 Mustang <sup>1</sup>	\$499.95	 \$629.95	 \$629.95
'68'-69 Mustang <sup>1</sup>	\$569.95	 \$689.95	 \$689.95
'55-'59 Chevy Truck	\$509.95	 \$629.95	 \$629.95
'60-'66 Chevy Truck	\$449.95	 \$569.95	 \$569.95
'53-'56 Ford Truck			
'65-'66 Ford Truck <sup>2</sup>	\$429.95	 \$544.95	 \$544.95
'67-'72 Ford Truck <sup>2</sup> (Power)	\$429.95	 \$544.95	 \$544.95

<sup>&</sup>lt;sup>1</sup> Special column features Ford top spline and Ford turn signal switch

<sup>2</sup> Available with GM internals and wiring or Ford internal	Black			
Tilt Shift Columns	Plain Steel	Chrome Steel		<b>Powder Coated</b>
'55-'56 Chevy	\$654.95	 \$829.95		\$829.95
'69-'72 Chvl, Camino, GTO (W/Ign.)	\$989.95	 \$1169.95		\$1169.95
'59-'60 Impala & El Camino	\$654.95	 \$829.95		\$829.95
'69-'73 Nova (W/Ignition)	\$989.95	 \$1169.95		\$1169.95
'47-'54 Chevy Truck				
'67-'72 Chevy Truck				
'76-'77 Ford Bronco				
'53-'56 Ford Truck	\$599.95	 \$779.95		\$779.95

#### Old School Columns & Accessories

#### 1-1/2" Tube diameter – 3/4"-DD Output

New from Ididit is this super simple column that you cut to length. Column comes 36" long but you take the bottom bearing out of the column tube and cut to length and put it back together. Column center shaft is 7DD and features the standard 3-bolt steering wheel



bolt pattern on the top. No turn signals or horn as supplied but a horn adapter kit is available if you want one. Because of this columns unique outer tube diameter the drops and floor mount are offered here.

Old School Column	Plain Steel	IDI 1012360010	\$114.95
	Polished Stainless		·
	(Available in 2-1/2", 3-1/2", 5-1/2" & 6-1/2" Lengths).		•
-			
Floor Mount Plate	(Simple O-Ring Sandwiched)	1D1	\$23.93

Fax Number: 972-495-0057 Ninety Three

Order Toll Free: 1-800-495-3904 Tech. & Info. Line: 1-972-495-1557



Web: www.SachseRodShop.com Email: sales@SachseRodShop.com

# Original Steering Column Lower Bearing Support





Many older vehicles originally came with a one piece steering box shaft which ran through the column to the steering wheel. When replacing the steering box that shaft must be cut. This kit allows you to retain the use of your factory column and inner shaft. Aluminum bushing fits inside the column tube and bearings sandwich the bushing and are held in place with lock collars allowing smooth rotation.



1-1/2" Diameter Column	CPP CP150BCS	\$69.95
1-3/4" Diameter Column	CPP CP175BCS	\$69.95

#### Column Mount Shift Indicator



Clear acrylic indicator has gear symbols printed on the back side and aligns with pointer that attaches to the shift collar. Both attach with clear double sided tape.

		•	-0.	n.
₹ <b>n</b> .	Ælr	761	ባና ?	5
8 U	Ψı	سار	UU	8

4 Speed (Overdrive) Trans.......IDI I6005 .......\$24.95

#### Aluminum Top Column Shift Indicator





### **Early GM Column Dress-Up Kits**

Fits GM columns (including Ididit) with single screw holding turn signal lever to switch. Stainless steel shafts with aluminum

knobs either polished or polished then black anodized.. Individual components are available separately, call for more information.



# So-Cal Column Dress-Up Kits

Fits Early GM Column

Column dress-up kit has polished stainless shafts for the turn signal and tilt lever with the *So-Cal Mercury* styled polished aluminum knobs.

 As Pictured With Column Shift Knob
 SOC 62005
 \$49.95

 Kit Without Column Shifter Knob
 SOC 62041
 \$41.95



# **GM Column Dress-Up Kit With Shifter Knob**

Yet another GM column dress-up kit featuring polished stainless shafts on the turn and tilt handles with polished aluminum knobs including emergency flasher button and shift arm knob.

Dress-Up Kit W/Shift Knob.......VIN SR-3510-S ..... \$42.95



# Late Model GM Column Dress-Up Kit

Fits GM Column With Push-In Style Turn Signal Lever

Polished stainless shafts with polished billet aluminum knobs.

Kit includes push-in style turn signal, tilt lever and emergency flasher button. Late GM Column Dress-Up Kit, Polished ..........IDI I5001P............ \$56.95

**Ninety Four** 

3904 Miles Rd. / Sachse, TX. 75048



Order Toll Free: 1-800-495-3904 Tech. & Info. Line: 1-972-495-1557

Newstalgic Banjo

#### '69-'94 GM & Equivalent Columns Only

15" Wheel features an integrated wheel adapter made as the one piece center LECARBA hub/adapter assembly. Fully polished billet aluminum hub, stainless spokes



and aluminum spoke dividers. Horn button not included with wheel but it will accommodate most any manufactures standard size buttons built for the Lecarra line adapters.

All leather colors available - Brown, Burgundy, Blue, Dark Grey, Red, Bright Red, Tan, Caramel, Light Grey, White, Mauve (Dusty Rose) and Teak (Medium Grey).

		•			,		• /
Black Leather			 	 	L	EC 55301.	\$369.95
V-8 Logo Horn	Butto	n	 	 	I	LEC 3465	\$65.95



# GM Ready '40 Ford Deluxe Steering Wheel

#### Fits GM & Aftermarket Columns WITHOUT Adapter



A 15" version of the original '40 Ford Deluxe wheel, this is made to fit directly to GM '69-'94 columns as well as most aftermarket columns by *Ididit*, *Flaming River*, Limeworks and Billet Specialties. Wheel also fits original early Ford columns with a tapered shaft and key. Includes a '40 style horn button with a GM electrical connector and works with GM turn signal canceling mechanisms. Painted gloss black. 



Mark 40 Steering Wheel

# **Unique Adapters and Horn Buttons For This Wheel**

Lecarra Mark 40 wheel styled after the '40 Ford wheel featuring 15" diameter and hidden mounting screws under a special horn button designed specifically for this wheel. Wheel spokes have ribbed sections bordered by stainless trim. Wheel available in glossy black or primed and ready for your spray gun.

**Adapters** (All adapters listed are painted black. Unpainted adapters available)

GM '69-'94 Column ...... LEC B-46100 ...... \$49.95 



Horn Buttons - Some may be available unpainted. Call for more information "FORD DE LUXE"......Brown W/Gold Lettering (plastic).....LEC 3141.......\$49.95 Plain W/Accent Rings......Painted Glossy Black.....LEC 3240......\$49.95 "V-8" Logo W/Accent Rings ...... Painted Glossy Black ......LEC 3243 ..........\$49.95

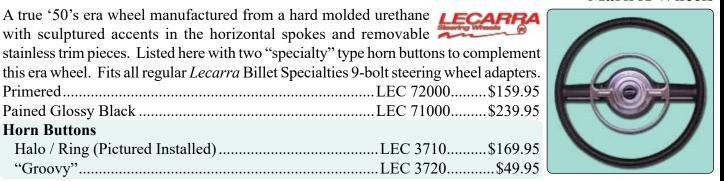


#### Mark X Wheels

A true '50's era wheel manufactured from a hard molded urethane with sculptured accents in the horizontal spokes and removable stainless trim pieces. Listed here with two "specialty" type horn buttons to complement this era wheel. Fits all regular *Lecarra* Billet Specialties 9-bolt steering wheel adapters. 

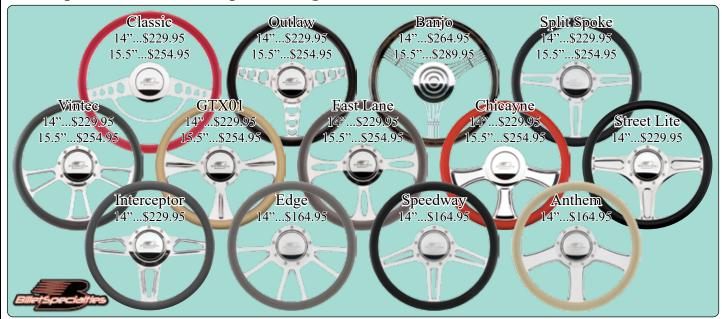
**Horn Buttons** 

Halo / Ring (Pictured Installed)	LEC	3710	\$169.95
"Groovy"	LEC	3720	\$49.95



Fax Number: 972-495-0057

# Billet Specialties "Half-Wrap" Steering Wheels



Colors & Designs of Front Grip Rings For "Half-Wrap" Steering Wheels



The half-wrap steering wheels consist of two pieces, the wheel frame and a bolt-on half wrap front grip. By offering the two pieces individually it is possible to combine any frame with any half wrap grip and put together a combination of style and color. The highly polished wheel frames are manufactured from premium billet aluminum with finger notches machined into the back side. All wheel designs offered in 14" diameter and select designs also available in 15-1/2" diameter. Wheels have the common 9 bolt pattern to fit either Billet Specialties or Lecarra steering wheel adapters.

#### **Aluminum Horn Buttons**

Billet Specialties dome style horn buttons fit above wheels and other aftermarket 9-hole steering wheel adapters. These horn buttons are a single wire which is what most GM columns require.

wheel adapters. These horn buttons are a single wire which is what most GM columns require.

Standard Size Buttons - The diameter of these buttons leave the mounting bolts of the wheel to the adapter exposed.



Plain	BLT 32120	\$42.95
Billet Specialties Logo	BLT 32620	\$42.95
Bow-Tie Logo		





**Large Horn Buttons -** Oversized outside bezel covers the steering wheel mounting screws. This style horn button really smooths the look of the steering wheel by hiding the nine bolts which hold it to the adapter.

	Plain	BLT 32125 .	\$47.95
	Billet Specialties Logo	BLT 32625	\$47.95
	Bow-Tie Logo	BLT 32325	\$57.95
ر	Ribbed "Banjo" Style	BLT 32925	\$47.95




Order Toll Free: 1-800-495-3904 Tech. & Info. Line: 1-972-495-1557

# **Lecarra** Steering Wheels

Lecarra's superior craftsmanship and quality is without equal. Only the finest materials are used with one piece premium leather and hand stitched made right here in the USA. Lecarra offers an extensive adapter selection to allow installation onto just about any steering column.

# Mark IX - 4 Spoke Wheels

14" Diameter
If slotted frame the slots are a tapered rectangular shape with straight lines and hard 90° corners.
Colors Available by Special Order - Brown, Red, Bright Red, Caramel, White, Mauve (Dusty Rose),







 Leather Color
 Solid Spokes
 Single Slot Spokes
 Double Slot Spokes

 Black
 91201
 93201
 96201

 Dark Grey
 91206
 93206
 96206

 Light Grey
 91207
 93207
 96207

 Tan
 91209
 93209
 96209

 Blue
 91204
 93204
 96204

 Burgundy
 91203
 93203
 96203


Any Chrome Frame Wheel \$229.95 / Any Polished Frame Wheel \$159.95

#### Mark IV - 3 Spoke Wheels

14" Diameter
If slotted frame the slots are a tapered rectangular shape with straight lines and hard 90° corners.
Colors Available by Special Order - Brown, Red, Bright Red, Caramel, White, Mauve (Dusty Rose),







 Leather Color
 Solid Spokes
 Single Slot Spokes
 Double Slot Spokes

 Black
 .41401
 .43201
 .44401

 Dark Grey
 .41406
 .43206
 .44406

 Light Grey
 .41407
 .43207
 .44407

 Tan
 .41409
 .43209
 .44409

 Blue
 .41404
 .43204
 .44404

 Burgundy
 .41403
 .43203
 .44403

Any Chrome Frame Wheel \$229.95 / Any Polished Frame Wheel \$159.95

#### Supreme 3 Spoke Wheels

Slots cut into each frame spoke is a "teardrop" shape with rounded ends. The windows are cut into the spokes as to make them look straight, it gives a three spoke wheel the look of a six. 14" and polished aluminum frame only. Other Available Colors - Brown, Red, Bright Red, Caramel, White, Mauve



]	Leather Color	
	Blue	44204
	Light Grey	44207
	BlueLight GreyBurgundy	44203



# Wheel Adapter & Horn Button Combo



69'-94' GM & Ididit Steering Columns

LECARRA

This discounted price combo includes a polished cast aluminum steering wheel adapter, horn spring wire, polished stainless mounting screws and polished aluminum covered plastic horn button.

Wheel Adapter & Horn Button Combo.......LEC 64400.......\$59.95

#### Lecarra Steering Wheel Adapters



Only Popular Applications Shown - Call For Steering Columns Not Listed All Adapters Listed Are Polished, Chrome or Painted Adapters May Be Available

Adapters listed are manufactured from 6061 billet aluminum The prefix "BA" adapters feature an adjustable outer sleeve to minimize the gap between adapter and top of the column. Adapters come with wheel mounting screws and horn connection wire when applicable. These fit the *Lecarra* line of steering wheels and many other manufactures steering wheels that use the popular 9-bolt configuration.

Lecarra Does Not Recommend The Removal Of Any Airbag					
GENERAL MOTORS	Years	Number			
Telescopic (One Piece Hub)	3" Travel	LEC B-26403 \$73.95			
Telescopic (One Piece Hub)	2" Travel	LEC B-26404 \$73.95			
Most models (3.5" long)	1949-66	LEC B-26402 \$73.95			
Most models (2.2" short)	1949-66	LEC B-26422 \$59.95			
Pickups	1949-73	LEC B-26424 \$59.95			
Van					
FORD (Will not fit for airbag columns)					
Most Autos	1948-57	LEC BA-22455 \$73.95			
T-Bird / Cougar / LTD	1967-82	LEC BA-22402 \$73.95			
Mustang (3.6" O.D.)	1964-66	LEC BA-22404 \$73.95			
Mustang / Galaxy (4.1" O.D.)	1967-76	LEC BA-22400 \$73.95			
Mercury	1961-66	LEC BA-22401 \$73.95			
Trucks, Bronco & Vans (Will not fit for	airbag columns)				
Locking column	1978-91	LEC B-22412 \$73.95			
MOPAR (Will not fit for airbag columns)					
Fixed Column (No tilt)	1970-92	LEC B-27600 \$73.95			
OTHER					
Flaming River Columns		LEC B-26423\$59.95			
Lecarra 9-Bolt to a 3-Bolt hub (Grant)		LEC B-23290 \$49.95			

# Wheel Adapter Doodads





GM Column Horn Spring-Wire	BLT RP2510 \$4.95
Screw Kit for Billet Specialties Adapt	er BLT 31000-900 \$3.95




Order Toll Free: 1-800-495-3904 🚧 Tech. & Info. Line: 1-972-495-1557

# 9-Bolt "Shorty" Steering Wheel Adapter

Adapts '69-'97 GM Column (including Ididit) to 9-Bolt Steering Wheel Pattern Shorty adaptor moves the steering wheel 2" closer to the dash than the 'standard' adapters.

Care should be taken when using this adaptor as it will decrease the clearance between

the wheel and turn signal lever, and/or column shifter arm. Modifications to these levers may be necessary. Horn button is included with this adapter.

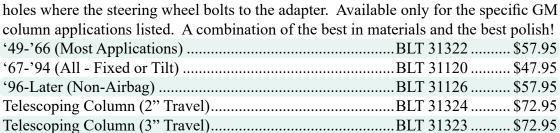




# **Billet Aluminum Steering Wheel Adapters**

GM Column Applications - Fits Billet Specialties & Lecarra 9 Bolt Steering Wheels

No castings, these are cut from solid 6061-T6 billet aluminum and feature "blind" mounting





#### **Polished Covered Horn Button**

An inexpensive alternative to a billet aluminum horn button this button offered from *Lecarra* is essentially their plastic horn button with a polished aluminum cover. This easy ad-on really makes a polished center wheel look complete.

Polished Button......LEC 3301.....\$30.95



# V-8 Logo Horn Buttons

Fits Lecarra & Billet Specialties 9-Bolt Steering Wheels

Machined aluminum horn buttons feature V-8 logo engraved in the center button. Two sizes available. Larger or "full cover" button has a large outer bezel to hide the nine wheel mounting screws when installed. The smaller button was originally manufactured for the Lecarra Newstalgic banjo wheel but can be used with any 9-bolt Lecarra or Billet Specialties adapter. Both are polished finish.

Standard Size Horn Button	LEC 3465	\$65.95
Large "Full-Cover" Horn Button	LEC 3455	\$65.95



# '55-'68 Original GM Steering Wheel to '69-'94 GM or *Ididit* Column Install Kit

Kit includes spacer ring and horn contacts to adapt an original '55-'68 GM steering wheel to an *Ididit* steering column. Drilling/machining a 3/8" hole close to the center of the wheel is required and spacer ring is glued



to the outer bottom portion so final finishing and painting of this outside lower portion of the wheel will be required.



'55-'68 GM Wheel to *Ididit* Column Install Kit......IDI 2612100040......\$27.95

Fax Number: 972-495-0057 Ninety Nine

# Suicide Door Lock Teardrop Aluminum Knobs



#### **Aluminum Door Lock Knobs**



#### 34'-48' Chevy - Can Be Drilled & Tapped For Other Applications

1/2" Diameter door lock knobs have fine knurl around the top. Knobs come threaded to fit 34'-48' Chevy but can be drilled or re-tapped for other applications. Sold in pair sets. Machine satin finish.

#### **Billet Specialties Door Lock Knobs**





Machined from billet aluminum and polished to a mirror shine.


#### **Aluminum Accented Face Nuts**



# Ignition Switch Not Included / Shown Only For Effect

Machined aluminum, satin finish face nuts have black O-ring accent around outer perimeter. Nuts simply thread on to your switches for a completed look to your dashboard. These may fit other manufacturers switches than what is listed.

Headlight Face Nut	Fits AAW 500341	STW B-HLSN	\$11.95
Ignition Switch Face Nut	Fits AAW 500006	STW L47N	\$14.95
Winer Switch Face Nut	Fits A AW 500146	$STWB_WSN$	\$11.05



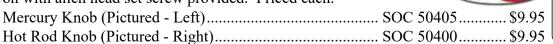
# **So-Cal** Electric Switches More Switches Can Be Found In The Electrical Section.

So-Cal Speed Shop has assembled a quality selection of switches with the right aesthetics to compliment your hot rod. Sourced from a number of manufacturers, they have been fitted with So-Cal's own stylish Art Deco knobs and bezels.

Push Operated Horn Switch (A)	SOC	60766	.\$29.95
GM Type Headlight Switch (B)	SOC	60754	.\$39.95
Two-Speed Wiper Switch (C)	SOC	60750	.\$29.95
Ignition Switch W/Keys (D)	SOC	60752	.\$29.95
Push/Pull On/Off Switch (E)	SOC	50447	.\$19.95
Keyless Ignition Switch (F)	SOC	60753	.\$29.95
Headlight Switch W/Built-In High Beam (G)	SOC	50467	.\$39.95

#### So-Cal Universal Dash Knobs

Universal aluminum dash knobs have small 1/8" pilot hole already drilled for you to drill it out to whatever size your little heart desires. Knobs are held on with allen head set screw provided. Priced each.





#### **Universal Aluminum Knobs**

Machined aluminum knobs offered for column shifter arm, column internal 4-way flasher or for switches requiring either #10-24, #10-32, 3/16" hole or 1/4" hole. All available in satin, polished or

chrome finishes. All priced each.

1							
	Satin			Polis	hed	Chro	me
4-Way Flasher	.I5340B	\$8.95		.I5340P	\$8.95.	 I5340C	\$10.95
#10-24 Thread	.I5320B	\$8.95		.I5320P	\$8.95.	 I5320C	\$10.95
#10-32 Thread	.I5330B	\$8.95		I5330P	\$8.95.	 I5330C	\$10.95
3/16" Hole (W/Set Screw)	.I5300B	\$8.95		I5300P	\$8.95.	 I5300C	\$10.95
1/4" Hole (W/Set Screw)	.I5310B	\$8.95		.I5310P	\$8.95.	 I5310C	\$10.95
Col. Shifter (W/Set Screw).	.I5050B	\$19.95		45050P	\$19.95,	 [I5050C	\$25.95



#### **Universal Aluminum Dash Knobs**

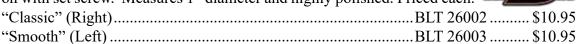
Satin finish universal aluminum dash knobs are 3/4" diameter X 1" long and have accent groove.





# **Billet Specialties Universal Knobs**

Universal aluminum knobs have 3/16" hole (can be drilled) and are held on with set screw. Measures 1" diameter and highly polished. Priced each.







# **Rotary Switch Knobs & Decals**

The standard *Vintage Air* controls come housed in an under dash control pod but can be removed and mounted in dash. These accessories allow you to doll them up if you wish.



C, 1' IZ 1 D1 '	193 D' / D 1' 1 1	TALA 40202 TATO 014.07
Streamline Knob Plain	1" Dia. / Polished	VAA 49302-VUQ \$14.95
Streamline Fan Knob (Etched "F")	1" Dia. / Polished	VAA 49303-VUQ \$14.95
Streamline Mode Knob (Etched "M")	1" Dia. / Polished	VAA 49304-VUQ \$14.95
Streamline Temp Knob (Etched "T")	1" Dia. / Polished	VAA 49305-VUQ \$14.95
Round Aluminum Knob	15/16" Dia. / Satin	VAA 49300-VUQ \$7.95
Standard Rubber Knob	1" Diameter	VAA 49457-VUI \$1.50
Gen-II Mode Decal (Air Outlet Position)	Self-Adhesive	VAA 20570-VUP \$2.00
Gen-II Fan Decal (3-Speed Fan)	Self-Adhesive	VAA 20558-VUP \$2.00
Gen-II Heat Decal ("H" W/Red Tapered Lir	ne) Self-Adhesive	VAA 20572-VUP \$2.00
Gen-II Cool Decal ("C" W/Blue Tapered Li	ne) Self-Adhesive	VAA 20571-VUP \$2.00

#### Hushmat Sound Deadener Insulation







for OEM applications for over 18 years. Hushmat eliminates road noise and vibration while providing thermal insulation and requires no pre-cleaning or

surface preparation to install. Material conforms to contoured

surfaces. Proven to perform from -30 to 400°F.

	Black Foil Back	Silver Foil Back	
Starter Kit-(4) 12" X 12" Sheets(4 sq. ft.)	HUS PF-250B	 HUS PF-250S	\$ 38.99
Door Kit – (10) 12" X 12" Sheets(10 sq. ft.)	HUS PF-200B	 HUS PF-200S	\$107.99
Trunk Kit – (10) 12" X 23" Sheets(19 sq. ft.)	HUS PF-300B	 HUS PF-300S	\$170.99
Floor Kit – (20) 12" X 23" Sheets(38-1/3 sq. ft.)	HUS PF-400B	 HUS PF-400S	\$287.99
Bulk Kit – (30) 12" X 23" Sheets(57-1/2 sq. ft.)	HUS PF-500B	 HUS PF-500S	\$359.99



#### Insulation

#### Double Sided Foil - 4' X 6' Rolls

A thermal and acoustic insulation material. Protects against heat, cold and noise. Made with multilayered nylon fibers, specially formulated and treated with a nontoxic fire-retardant and bonded to an aluminized material. Blocks up to 97% of radiant heat.

**Thermal properties:** Radiant heat is the most powerful heat that penetrates the walls, floors, ceilings, and doors. The Insulator provides a tough barrier to these invisible infrared heat rays. The Insulators unique nylon fiber pad provides outstanding conductive heat transfer and stops the direct flow of heat.

**Noise Insulation:** The aluminum foil layers reflect high frequency sound back toward the source. The nylon fiber pad absorbs any penetrating low frequency sound waves and reduces vibration. 



# Sticky-Stuff

A spray adhesive ideal for installing The *Insulator* insulation. One can should install two 4' X 6' rolls of Insulator material. Features adjustable web width nozzle.

Sticky-Stuff......INS BLISS16OZ1....\$10.95



# Insul-Tape

Ideal for joining seams, sealing edges, water proofing and mending damaged Insulator insulation foil.

Insul-Tape (30' roll) ......INS BLIT2030-1......\$4.95

#### Floor & Tunnel Shield - Heat & Sound Insulation

#### Paramilitary Used on Under Vehicle Locations - Anywhere to Reflect Heat.

Provides heat protection in areas where high temperatures are always present limiting heat transfer on firewalls, transmission tunnels and front toe boards. Embossed 10 mil aluminum face bonded to 1/8"





composite glass-fiber core and backed with a high temp super strong pressure sensitive backing. Floor & Tunnel Shield withstands up to 1750°F of direct continuous heat. Only 3/16" thick, this product can



be shaped and trimmed for a custom fit and is ideal for minimal clearance areas. 4' x 21" Floor & Tunnel Shield (7 sq. ft.).................DEI 50502..........\$72.95 High-Temp Tape - For Edge Sealing and Seems 15'......DEI 10408..........\$15.95



Order Toll Free: 1-800-495-3904 Tech. & Info. Line: 1-972-495-1557

# **Aluminum Cup Holders (Inserts)**

Spun aluminum cup holders are inserts that fit into a drilled panel such as a console. Holders feature polished top


bezel and bottom liner. Inside vertical walls are "as machined" finish. Measures 3" deep. Sold each.

	Hole	I.D.	Bezel O.D.		March March
Small	3"	2-7/8"	3-3/4"	.SRS 8139	\$15.95
Medium	3-3/8"	3-1/4"	4-1/8"	.SRS 8132	\$15.95
Large	3-3/4"	3-5/8"	4-1/2"	.SRS 8131	\$15.95



# **Wood Rings For Shifter & E-Brake Installation**

Cut, carve, mold or whatever your floorboard requires to secure these rings to the floorboard. Install insulation and carpet but then you can simply staple the boot with carpet down to the wood ring. By doing this you can pay attention to the carpet and boot installation, then the trim ring is just that, a trim ring rather than a 3rd part that seems to need an extra set of hands to install...



E-Brake Boot Ring will work with either "Floor Mount" or "Trans-Mount" e-brake boot assemblies.

#### **Emergency Brake Boots**

Manufactured from black naugahyde and features stainless trim ring with stainless flush mounting screws. Offered for either the "Floor Mount" or "Trans-Mount" brakes. Outside diameter 2-1/2" X 6-1/4".

Trans-Mount Hand Brake	LKR 70-EHBT\$30.95
Floor Mount Hand Brake	LKR 70-EHBF\$30.95



#### **Shifter Boots**



Boots are made with black naugahyde material with polished stainless steel trim rings and includes stainless mounting screws. Classic Style boot has stainless trim bezel around shifter stick.



Classic Style (Left)	5" Diameter Round Ring	LKR 70-CLB	\$36.95
Hot-Rod Style (Middle)	5" Diameter Round Ring	LKR 70-HRB	\$29.95
Floor-Mount Shifter (Right)	5-1/4" X 6-3/4" Rectangular Ring	LKR 70-FMB	\$38.95

#### **Shift Indicator Boots**

## **Requires Sender – See Page 142 For More Information.**

Aluminum shifter boot rings with a lighted shift indicator display window. Offered round and rectangular styles with indictor either on the side reading vertically or on the

bottom reading horizontal. Indicator display is also available for 3-speed and overdrive transmission shift patterns. All of the shifter boots styles are available in the Midnight Series with black anodized finish.






Fax Number: 972-495-0057 One Hundred Three



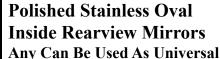
O



















Rearview mirrors feature all stainless brackets that are listed as direct applications for certain model **III.** Ford cars but can also be used universally in just about any car or truck. Mirror head has an internal pivot ball for angle adjustment. All have the same size mirror head measuring 5-3/4" Wide X 2-7/8" Tall.

(A) '32 Open Car ...... Threaded 10-32 holes 2-3/8" apart, pivot 2" down....... VIN B-17681-SR ..... \$44.95 (B) '32-'36 Closed Car ... Holes 2-5/16" apart, pivot 1-3/4" down from break....... VIN B-17682-SR ..... \$44.95 (C) '32-'34 Cabriolet .... Holes 2" apart, pivot down 2-9/16" from hole ctrline ...... VIN B-17690-SR ..... \$62.50 (D) '35-'36 Cabriolet .... Holes 2" apart, pivot down 1-9/16" from hole ctrline ......VIN 48-17690-SR..... \$62.50 (E) '37-'48 Convertible.......Holes 1" apart, pivot 3/4" from closest hole..........VIN 78-17681-SS‡....\$54.95

(F) '37-'39 Closed Car.....Holes 2-5/16" apart, pivot down 2-9/16" from flat........VIN 78-17682-SS.....\$54.95 (G) '40 Closed Car.............Holes 2-3/8" apart, pivot down 2-1/16" from flat ...... VIN 01A-17682-SS\* .. \$54.95

‡ For use without original inside radio antenna if used for this vehicle application.

Bracket is curved and has raised area to fit moldings for this application. Not a good choice for universal.

#### **Inside Mirrors**

#### "Build Your Own Mirror" Choose Mirror Head and Mount to Complete Assembly







Mirrors feature stainless swivel supported by nylon inserts to provide smooth, accurate adjustments that stay in position. Mounts offered in glue-on style for vertical or slightly angled windshields

or bolt-on mount to attach to garnish moldings. All beautifully polished. Oval ......BLT 73520 .......\$53.95 Rectangular.....(1-3/4" X 5-1/4").....BLT 73420.......\$48.95



# **Mirror Mounts**

Bolt-On..... (1-1/2" Tall X 2" Bolt Pattern) ...... BLT 72220 ........... \$19.95

#### Truck Rearview Mirrors





Easy bolt-on replacement for GM, Ford and Dodge trucks. Mirrors have a universal mount that simply slips over the factory glued-on windshield mount and feature distortion free glass. Also features fine ball milled accent grooves and beveled edge to give them a 3 dimensional look. Mirror head measures 2-7/16" X 9-3/8"



Order Toll Free: 1-800-495-3904 Tech. & Info. Line: 1-972-495-1557

#### **Banjo Style Door Handles & Window Cranks**

Polished finish stainless handles and cranks with Banjo styling and feature a magnetic cap to cover the mounting

screws. The simplicity of the magnetic cap prevents marring the part with a screwdriver when you need to remove them. Unique spline adapter fits both early Ford/Mopar square as well as both early GM and '49 & later GM and Ford regulators. Sold in pair sets.

Door Handles	TRI DL05P	\$129.95
Window Cranks	TRI WL05P	\$129.95
Vent Cranks	TRI VWL05P	\$129.95



# Aluminum Door Handles, Window & Vent Cranks







Billet Specialties handles and cranks are some of the best on the market. Handles are fully position-able. All you do is mount the steel spline adapter on the regulator, slide the aluminum

BilletSpecialties

cover over the spline adapter, align the handle arm to the proper position, install the retaining screw and snap on the cover to hide the retaining screw. Sold in pair sets with one left and right. Can't say enough about the polish!!

<b>Pre '49 Ford</b> (3/8" Square)	Open	Style	1	<b>Ball Milled</b>	Style	•	Rail Style
Door Handles	BLT 45320	\$74.95		BLT 45325	\$74.95.		BLT 45328\$89.95
Window Cranks	BLT 46320	\$74.95		BLT 46325	\$74.95.		BLT 46328\$89.95
Vent Window Cranks	BLT 47320	\$74.95		BLT 47325	\$74.95.		BLT 47328\$89.95
<b>Pre '49 Chevy</b> (7/16" Splin	ne)						
Door Handles	BLT 45420	\$74.95		BLT 45425	\$74.95.		BLT 45428\$89.95
Window Cranks	BLT 46420	\$74.95		BLT 46425	\$74.95.		BLT 46428\$89.95
Vent Window Cranks	BLT 47420	\$74.95		BLT 47425	\$74.95.		BLT 47428\$89.95
'49 & Later Ford & GM	(1/2" Spline)						
Door Handles	BLT 45520	\$74.95		BLT 45525	\$74.95.		BLT 45528\$89.95
Window Cranks	BLT 46520	\$74.95		BLT 46525	\$74.95.		BLT 46528\$89.95
Vent Window Cranks	BLT 47520	\$74.95	l	BLT 47525	\$74.95		BLT 47528\$89.95

# Clayton Machine Door Handles and Window Cranks

Also Available For '48 & Earlier GM, Ford & Chrysler

These chrome plated handles and cranks feature drilled I-beam styling. Each pair of handles comes with optional inserts which may be painted or upholstered. Made to fit GM, Ford, and Chrysler.

<b>'</b> 49	& Later G	M &	Ford	. Door Handles	<b>CMW</b>	PT-102-FG	\$89.95
<b>'</b> 49	& Later G	M &	Ford	Window Cranks	CMW	PT-103-FG	\$89.95
<b>'</b> 49	& Later G	M &	Ford	Vent Cranks	<b>CMW</b>	PT-104-FG	\$89.95



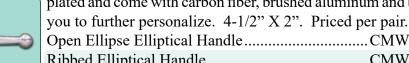
# **Elliptical Bezel Door Handles**







Paul Atkins Signature Series handles are sure to stand out with their unique designs. Chrome



plated and come with carbon fiber, brushed aluminum and black inserts allowing

Open Ellipse Elliptical Handle	.CMW	EL-503	\$184.95
Ribbed Elliptical Handle	.CMW	EL-504	\$184.95
Ball End Elliptical Handle	.CMW	EL-502	\$184.95

#### **Oval Interior Door Handles**

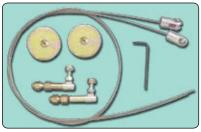
Universal door handles are a flush mount style and come with backing plate and hardware. Handles feature rubber stops for quiet lever return. Inner structure mounting bracket



designed to show no mounting from the outside.

Brushed Finish (Pair)	LKR IDH-2000	\$194.95
Polished Finish (Pair)	LKR IDH-2001	\$194.95
Midnight Series (Pair)	LKR X-IDH-2000	\$194.95

### **Universal Door Handle to Latch Cable Kit**





Dual 36" stainless cables with clevises to attach to your latches and cable ends with quick release ball & socket to make door panel removal easier. Includes shielded pulley which allows for a direct

cable pull to the latch and the shield keeps the cable from looping off. Shielded pulleys also available separately.

Complete kit as shown	LKR DLR-2100 \$54.95
Shielded Pulleys Separately (Pr.)	LKR S-2105\$16.95

## **Original Style Window Cranks**



# Ford Cars- Not All Applications Are Listed, Call For More Information

Die cast and chrome plated. Correct lines and curves as the originals. Sold each. '32 Closed Car (Pictured - Right).......VIN B-702780-E.....\$11.95 '33-'34 Closed Car (Pictured - Left)......VIN 40-702780-E .... \$11.95 



# **Original Style Inside Door Handles**

Ford Cars - Not All Available Applications Listed, Call For More Information Handles are die cast and chrome plated. Excellent detail and quality. Priced each. '28-'31 & '33-'34 Roadster & Phaeton (Left).......... VIN A-702400-C....... \$9.95 '33-'34 Closed Car (Pictured - Right) .......VIN 40-702400-E ...... \$9.95

# Universal Spring Loaded Escutcheon

Measures Universal die stamped steel escutcheon with spring loaded, floating insert. Measures 1-3/4" diameter X 5/8" tall (uncompressed), will press down to only 7/16" tall. 



#### Narrow Neat Nobs Latch Release Kit

Designed for use with bear-claw latches. Simple release system attaches directly to the release arm on the latch. Push down on the knob to release the latch. Knobs and trim plates are machined aluminum satin finish. Trim plates measure 1-5/16" x 1"

Turned Knob Style ...... STW B14NOT ......\$53.95 Smooth Knob Style......STW B14NOS......\$53.95





# **Universal Outside Door Handle Regulator** 5/16" Square Drive – Fits Early Ford Outside Door Handles

Universal regulators mount to the inside of the door and receive the square drive from the outside handle. Connect cables or rods off these regulators to door latch. Not a direct bolt-in for any application but they are something to work with when you have to fabricate the system

anyway. Spring loaded to return to the ready position.

Universal Handle Regulators (Pair)......SRS 155......\$52.95




# **Universal Inside Door Handle Regulators**

#### 3/8" Square Drive - Fits Early Ford Inside Door Handles

A great alternative to damaged or missing original regulators. These can be mounted anywhere on the door which makes them even more

desirable for use with custom upholstery designs. Regulators are spring loaded to return the handle to the original position.

Universal Door Handle Regulators (Pair)...... CAR EZH-1 .......\$69.95



#### **Oval Door Pulls**

Polished billet aluminum interior door pulls machined from T6 billet aluminum and have pocket for a comfortable

feel as well as a soft touch pad in the bottom. Comes complete with brackets, hardware and cut-out template. Measures 5" long X 1-1/2" wide X 3/4" tall (1/2" into arm rest).

Polished Oval Door Pulls (Pair)....... TRI ODPP ....... \$105.95



#### Aluminum Door Pulls

#### Available in Midnight Series in Black Anodized

Billet aluminum door pulls are designed to recess into armrests and are wide enough for 4 fingers. Both styles feature rolled top edges with the "crescent" style having a straight edge to butt against

the door panel. Pulls mount with two stainless screws down from the top and come with metal brackets so the pulling force transfers directly to the door and not the door panel. Polished finish, satin & black by special order. Sold in pair sets.

"Crescent" Style Pulls (Left) .....LKR IDP-2003 .....\$128.95 Oval Style Pulls (Right).....LKR IDP-2005 .....\$128.95





#### **Door Pulls**

32' Ford Closed Car Style

Very universal door pulls are high quality with chromed die cast pivoting pull loop and steel pivot bracket with countersunk mounting holes.



Fax Number: 972-495-0057

One Hundred Seven

# Rectangular Throttle Pedal, Brake & Dimmer Switch Pads (Universal)



All Available in Black Add "X-" to Number, Same Price

Throttle &	k Brake Dimens	ion Comparison
	Gas Pedal	Brake Pad
Standard	1-1/2" X 4"	3" X 2"
XL Series.	2" X 5"	. 3-3/4" X 2-3/4"

**Throttle Pedals:** Throttle pedals feature spring loaded foot pad with splined swing arm for adjustable pedal pitch Arms can be reversed on pivot and have "windows" to enhance appearance. Available in two sizes in either chromed steel or aluminum with rubber inserts.

Brake Pads: Brake pads are made to match each of the throttle pedals offered. All aluminum pads feature two mounting locations for the supplied 1/2"-20 stud for center or offset mounting for column clearance. Chrome brake pads have stud welded into the center of the pad. **Dimmer Pads:** Dimmer pads fit just about any dimmer switch because they are held to the switch with set screws.

#### STANDARD SIZE PEDALS

#### **Aluminum With Rubber Insert**

Throttle Pedal	LKR BAG-6004\$1	142.95
Brake Pad	LKR BAG-6005	\$45.95
Dimmer Pad	LKR BAG-6006	\$21.95

Chromed Steel With Rubber Insert			
Throttle Pedal	LKR SG-6007	102.95	
Brake Pad	LKR SG-6008	\$45.95	
Dimmer Pad	LKR SG-6009	\$21.95	

# XL SERIES PEDALS

#### Aluminum With Rubber Insert

Throttle Pedal	LKR BFG-6012	. \$145.95
Brake Pad	LKR BFG-6013	\$49.95
Dimmer Pad	LKR BAG-6006	\$21.95

#### Chromed Steel With Rubber Insert

Throttle Pedal	LKR SG-6016 \$110.95
	LKR SG-6017 \$52.95
Dimmer Pad	LKR SG-6009 \$21.95

#### **Lakester Throttle Assemblies & Pedal Pads**



#### For Black Powder Coated Add "X-" to Number, Same Price

Drilled holes and with attention paid to hole location and proportionate hole sizes. Removable arm is splined for versatility in mounting to the right or left of the mounting bracket. All pedal pads feature curved design. Larger brake pedal pad is designed to mount with oval horizontally and the smaller brake/clutch pads designed to mount with the oval vertical but both have the curvature top to bottom when mounted. Pads feature one stud mounting location located center of the pads and include 1/2"-20 stud and jam nut.

Throttle Pedal (Chrome)	LKR I	BAG-6151	\$81.95
Automatic Brake Pad (Chrome - 5" Wide X 2-3/4" Tall)	LKR I	BAG-6153	\$59.95
Clutch / Brake Pad (Chrome - 2" Wide X 3-1/2" Tall - EACH)	LKR I	BAG-6152	\$52.95





#### Floor Mounted Throttle Pedal

# Requires 36" Throttle Cable Kit

Floor mounted aluminum pedal mounts to the toe board eliminating routing of the throttle cable through the upper portion of the firewall. Pedal features splined adjustable shaft for multiple positions of toe board angles plus it has built-in pedal travel stops. Stainless under floor cable mounting bracket included. Satin Finish W/Ribbed Rubber Inserts.....LKR FMG-6098 .... \$154.95

Black Anodized W/Ribbed Rubber Inserts .....LKR X-FMG-6098 .. \$154.95



Order Toll Free: 1-800-495-3904 Tech. & Info. Line: 1-972-495-1557

# Lokar Retrofit Throttle, Brake & Clutch Pedal Pads All Available in Black Anodized *Midnight Series*

#### **More Applications Available - Check Our Site for More Information**

All pedals and pads listed here are specifically manufactured for particular make and model cars and trucks and replace the original equipment. Throttle pedals attach to the firewall in the



O.E. throttle pedal hole/mounts and in most cases change the original hard linkage to a flexible throttle cable. Brake and clutch pads also attach to the original pedal pads after the rubber is removed which have not been modified. All listed pedals are satin aluminum with rubber inserts.



An instea pedals are sain aruminum with rubber inserts.	
Chevy Passenger '55-'57	
Throttle Pedal Assembly (Replaces throttle assembly and converts to cable)	
Throttle Pedal Assembly (Same as above except 1" longer upper arm for big block	
Brake Pedal Pad (Auto trans - power brake car - big brake pad - CURVED)	LKR BAG-6137\$59.95
Brake Pedal Pad (Auto trans - non-power brake car - big brake pad - CURVED)	LKR BAG-6138\$59.95
Brake/Clutch Pad (Small pads - PAIR - CURVED)	LKR BAG-6139\$89.95
Chevy Full Size '58-'65	
Brake Pedal Pad (Automatic transmission - big brake pad - CURVED)	LKR BAG-6141\$59.95
Brake/Clutch Pad (Manual transmission - small pads - PAIR - CURVED)	
Camaro '67-'69	
Throttle Pedal Assembly (Replaces throttle assembly and converts to cable)	LKR BAG-6096\$146.95
Brake Pedal Pad (Automatic transmission - big brake pad - CURVED)	LKR BAG-6134\$59.95
Brake/Clutch Pad (Manual transmission - small pads - PAIR - CURVED)	
Chevy II / Nova '62-'67	
Throttle Pedal Assembly (Replaces throttle assembly and converts to cable)	LKR BAG-6127\$161.95
Brake Pedal Pad (Automatic transmission - big brake pad - CURVED)	
Brake/Clutch Pad (Manual transmission - small pads - PAIR - CURVED)	
Chevy II / Nova '68-'72	· ·
Throttle Pedal Assembly (Rod style throttle linkage only & converts to cable)	LKR BAG-6142\$146.95
Brake Pedal Pad (Automatic transmission - big brake pad - CURVED)	
Chevelle '64-'67 - Brake and brake/clutch pedal pads fit '64-'72 Chevelle	
Throttle Pedal Assembly (Replaces throttle assembly and converts to cable)	LKR BAG-6129\$161.95
Brake Pedal Pad (Automatic transmission - big brake pad - CURVED)	
Brake/Clutch Pad (Manual transmission - small pads - PAIR - CURVED)	
Chevy Truck	, , , , , , , , , , , , , , , , , , , ,
'67-'70 Throttle Pedal Assy (Replaces throttle assembly and converts to cable)	LKR BAG-6164\$149.95
'71-'72 Throttle Pedal Pad Only (Pad only and attaches to factory arm & spring)	
'71-'72 Throttle Pedal Assembly Complete	
'67-'72 Brake Pedal Pad (Automatic transmission - big brake pad - CURVED)	
'67-'72 Brake/Clutch Pad (Manual transmission - small pads - PAIR - CURVED).	
'73-'75 Brake Pedal Pad (Automatic transmission - big brake pad - FLAT)	
'76-'03 Brake Pedal Pad (Automatic transmission - big brake pad - CURVED)	
Mustang '64-'70	
'64-'68 Throttle Pedal Assy (Replaces throttle assembly and converts to cable)	LKR BAG-6115\$169.95
'69-'70 Throttle Pedal Assy (Replaces throttle assembly and converts to cable)	
'64-'68 Brake Pedal Pad (Automatic transmission - big brake pad - FLAT)	
'69-'70 Brake Pedal Pad (Automatic transmission - big brake pad - FLAT)	
'64-'70 Brake/Clutch Pad (Manual transmission - small pads - PAIR - FLAT)	
Dart / Cuda '67-'69	Birt Bi 10 0121
Throttle Pedal Assembly	LKR BAG-6145 \$169.95
Brake Pedal Pad (Automatic transmission - big brake pad - CURVED)	
Brake/Clutch Pad (Manual transmission - small pads - PAIR - CURVED)	
Blace Claten I ad (Mandai dansimosion - Sinan pado - 17th - CORVED)	

# Billet Throttle Pedals, Brake, & Dimmer Switch Pads

Black Anodized Listed - Polished Finish Available



**Throttle Pedals:** Pedals are CNC machined for a nonslip surface and feature a wider pivot base for added stability. Use dual Delrin bushings for smooth operation and has a 1:1 pedal ratio, good for all carbs. Pedal base offers left or right mounting positions. Pedal orientation is infinitely adjustable and the arms can be reversed for additional clearance if needed.

**Brake Pads:** CNC machined nonslip pedal pads offer two mounting positions, center or offset. 1/2"-20 stud is included for use with popular brake assemblies.

**Dimmer Pads:** Machined nonslip surface w/stainless steel setscrew.

Rectangular Throttle	BLT 199115	\$99.95
Rectangular Brake Pad	. BLT 199315	\$32.95
Oval Throttle	BLT 199135	\$99.95
Oval Brake Pad	. BLT 199335	\$32.95
Dimmer Switch Cover	BLT 199875	. \$13.95



#### Simple Lokar Throttle Pedals, Brake & Dimmer Pads



Made in the U.S.A. Throttle can be reversed on either side of the pivot and is bushed for extended life. Brake pad has 1/2"-20 stud mounted in the center of the pad. Dimmer cover is held on with set screws.

_	<b>Chrome Finish</b>		<b>Black Powder Coated</b>
Throttle Pedal	LKR SPO-6070\$6	3.95	LKR X-SPO-6070\$63.95
Brake Pad	LKR SPO-6071\$4	4.95	LKR X-SPO-6071\$44.95
Dimmer Cover	LKR SPO-6072\$2	1.95	LKR X-SPO-6072\$21.95



# **Spoon Throttle Pedals**

Spoon throttle pedals feature splined upright arm and urethane bushings in the firewall pivot. Pedal and arm can be reversed to work on either side of the pivot mount. Pedals work well with *Lokar* universal throttle cable kits.

	Chrome Finish	CHR 7210	\$24.95
J	Polished Stainless Steel	CHR 7215	\$38.95



# **Nostalgia Style Throttle Pedals**

#### If Used With Lokar Cable Modification Of Cable Clevis Will Be Required.

Original style of the Ford "Spoon" type throttle pedal. Pivot features wide spread bronze bushings for better wear and pedal stability. Pedal arm and upright lever are reversible with double splined shaft in pivot mount. Teardrop shape pad measures 1-1/4" wide X 2" tall. Chrome plated.

	Plain	P&J 8036 \$70.95
J	With Rubber Insert	P&J 8036-R \$85.95

# Rubber Brake Pedal Pads - Original Ford Tapered Thread



Rubber brake pedal pads offered in two styles, pyramid (diamond style) pattern or "bull's eye" style. Both pads have tapered threaded stud located in the center of pad.

, ,		1	1
PETE	57 P	Pyramid Pattern (Left)	P&J 1079 \$17.95
THOU POOL PARTY TO	٠,	Bull's Eye" Pattern (Right)	P&J 1080 \$17.95



Order Toll Free: 1-800-495-3904 👺 Tech. & Info. Line: 1-972-495-1557

# Cadillac CTS-V Drive-By-Wire Direct-Fit Throttle Pedal Pad



Designed to replace the original pedal pad of the Cadillac CTS-V Drive-By-Wire throttle pedal assembly GM number 10379038. Direct replacement of original pedal pad a quick and easy installation. Billet aluminum construction with rubber inserts for added traction.

CTS-V Drive-By-Wire Throttle Pedal Pad ......LKR DBW-6200 .... \$114.95



# **Drive-By-Wire Electronic Throttle Control Pedal Assembly**

Drive-by-wire throttle assemblies are a two part unit. The electronic throttle control assembly is specific for a particular engine then the pedal arm you choose for your styling to mount to the control unit to complete the throttle pedal assembly.

### **Electronic Throttle Control With Harness**

11-12 Ford Mustang / Coyote	LKR DBW-FORD01\$	361.95
07 & Up GM Truck / SUV	LKR DBW-GM01\$	361.95
06 & Up Corvette	LKR DBW-GM02\$	361.95





#### Throttle Pedal to fit Above Electronic Control

Oval with Rubber Inserts - Mini	LKR DBW-6103\$114.95 (
Oval with Rubber Inserts - Standard	LKR DBW-6104\$118.95
Oval with Rubber Inserts - XL	LKR DBW-6105\$121.95
Aluminum with Rubber Inserts - Standard	LKR DBW-6004\$118.95
Aluminum with Rubber Inserts - XL	LKR DBW-6012\$121.95
Chrome with Rubber Inserts - Standard	LKR DBW-6007\$85.95
Chrome with Rubber Inserts - XL	LKR DBW-6016\$92.95
Lakester (With Holes) Chrome	LKR DBW-6151\$68.95
Chrome Spoon	LKR DBW-6070\$52.95



# Clayton Machine Throttle Pedals & Brake Pads

Throttle Pedals - Oval pedal with rubber insert has an open I-beam arm while the ribbed pedal features a drilled I-beam style arm. Chrome plated and spring loaded pedals are fully adjustable and mount to the firewall.

Throttle Pedal w/ Rubber Insert Pad......CMW TA-202 .....\$152.95

Brake Pads - Available with a molded rubber pad or with cast ribs these brake pads are chrome plated and match Clayton Machine Works throttle pedals. 





# **Brake Pedal Pad Mount**

Stainless bracket makes it easy to not only mount the brake pad but also allow you to adjust the angle of the pad on the arm for driving comfort. Two brackets one on each side of the pedal arm for strength and two 1/4"-20 stainless bolts with star/lock washers to keep bracket from moving under hard braking forces.





Fax Number: 972-495-0057 One Hundred Eleven



# Simple Lap Seat Belts (Non-Retractable) Push-Button & Chrome Lift-Latch Buckle Styles

OEM quality webbing and latches and a wide range of colors will compliment any color interior. All belts listed are 74" long and tested to exceed SAE and Federal regulations. Can be used with bucket or bench seats. **Sold in single sets (per person)** and do not include mounting hardware or anchor plates.



Color	Push-Button Latch		Chrome Lift-Latch
Black	JUO 10101 \$19.95		JUO LL101\$29.95
Gray	JUO 10103\$19.95		JUO LL103\$29.95
Charcoal	JUO 10104\$19.95		JUO LL104\$29.95
Tan	JUO 10105\$19.95		JUO LL105\$29.95
Taupe	JUO 10118\$19.95		.JUO LL118\$29.95
Maroon	JUO 10111\$19.95		.JUO LL111\$29.95
Blue	JUO 10106\$19.95		JUO LL106\$29.95

# 2-Point Retractable Lap Belts Push-Button Style Buckle

72" Seat belts are tested to exceed Federal Motor Vehicle Safety Standards. Retractor is the short version to work with either regular or low profile seat designs. Sets offered for use with bucket seats with the buckle portion encased in a molded color plastic sheath to hold the buckle up at the seat side or with the buckle portion



un-sheathed to thread through the upper and lower cushions for bench seats. **Sold in single sets (per person)** and do not include mounting hardware or anchor plates.

Color	Bucket Seat (Hard Arm)		Bench Seat (Soft Arm)
Black	JUO 10201S\$39.95.	J	JUO 16201S\$39.95
Gray	JUO 10203S\$39.95.	J	JUO 16203S\$39.95
Maroon	JUO 10211S\$39.95.	J	JUO 16211S\$39.95
Taupe	JUO 10218S\$39.95.	J	JUO 16218S\$39.95
Blue	JUO 10206S\$39.95,	J	JUO 16206S\$39.95

# Retractable 3-Point Shoulder Harness Seat Belts Push Button Style Buckle



140" Total length seat belts are long enough for most any application. Retractor is the short version to work with either regular or low profile seat designs. Sets for bucket seats feature the buckle portion encased in a molded color plastic sheath to hold the buckle up at the side of the seat. Sets for use with bench seats have the buckle portion unsheathed to thread through the lower and upper seat cushions. Anchor plates for under the floor and B-pillar reinforcement plate with high strength hardware and instruction sheet included on 3-point belts. **Sold in single sets (per person)** 

Color	<b>Bucket Seat (Hard Arm)</b>	Bench Seat (Soft Arm)
Black	ЈИО 10301\$99.95	 JUO 16301\$99.95
Gray	ЈИО 10303 \$99.95	 JUO 16303\$99.95
Charcoal	JUO 10304 \$99.95	 JUO 16304\$99.95
Blue	JUO 10306\$99.95	 JUO 16306\$99.95
Maroon	JUO 10311\$99.95	 JUO 16311\$99.95
Taupe	JUO 10318\$99.95	 JUO 16318\$99.95



Order Toll Free: 1-800-495-3904 👺 Tech. & Info. Line: 1-972-495-1557

# **Seat Belt Anchor Plate & Hardware Kits**

For Seat Belts Listed On Previous Page - Retractable & Non-Retractable

Rounded form design gathers and reinforces the sheet metal floor instead of tearing through it. With angle brackets for

Meleret

retractable belt installation or without angle brackets for non-retractable belts. High strength hardware and washers included. Sold in pair sets.

Without Angle Brackets........................JUO 10600........\$14.95 With Angle Brackets (Shown) ................................JUO 10700 ........\$24.95



#### **Seat Belt Bolt Covers**

#### Affixes To 5/8" Hex Head Seat Belt Anchor Bolt

These *Juliano's* seat belt bolt covers press over the seat belt anchor bolt and hide the mounting bracket. Easy to install and gives your interior a more professional look. Available in colors to match your seat belts or can be painted. Sold in pair sets.

Black	JUO 10801	\$14.95	Blu
Grey	JUO 10803	\$14.95	Ma
Charcoal	IIIO 10804	\$14.05	Тэн

Black	JUO 10801	\$14.95   Blue	JUO 10806	\$14.95
Grey	JUO 10803	\$14.95   Maroon	JUO 10811	\$14.95
Charcoal	JUO 10804	\$14.95   Taupe	JUO 10818	\$14.95



## **Clip-On Seat Belt Retractors**

Spring loaded retractors instantly coil up the belt keeping it from falling out of the car when you open the door to get out. These work great for back seats too. Sold in pair sets.

Seat Belt Retractors (Pair) .......JUO 10400 ....... \$19.95



#### **Seat Risers**

#### **Each Set Includes Enough For 1 Seat (Bench) Order 2 Sets For Bucket Seats**

Laser cut 10ga. steel risers are precision folded and yellow zinc finished. Risers feature a set of horizontal and vertical slots where they bolt together to allow not only seat height and angle adjustment but forward or backward placement too. Mounting slots allow for 7-1/8" to 13-7/8" center to center placement X 3/8" diameter. Overall bracket length is 15". Grade 8 zinc finished hardware to bolt all pieces together included.

Small Set	2-5/16" to 2-5/8"	Height Adjustment
Large Set	4-1/4" to 6-9/16"	Height Adjustment



TI	04	T1
Universal	Seat	iracks

Tracks allow for 7" of travel, are only 7/8" tall and have 5/16" studs installed on 11" centers. Holes in top for

seat mounting are on 11-1/2" centers. Bucket seat set comes with one locking and one regular track. Bench seat set comes with two locking tracks (only one with handle) and a cable is supplied to tie the two together.

Bucket Seat Set (One Seat)	SRS	ST1L	\$24.95
Bench Seat Set			



..... SRS SR4...... \$54.95

Fax Number: 972-495-0057



# **Oval Interior Lights**



Lights bodies are machined from billet aluminum and feature LED lighting to provide you with a soft white light instead of the dingy yellow light compared to others. Your choice between Radius





Edge design and Angled Edge version with a 30 degree angle cut bezel. Measures 5-1/4" long X 2-1/8" wide X 3/4" deep (behind panel)

Angled Edge	TRI OIL30P	\$59.95
Radius Edge	TRI OILP	\$59.95

### **Elliptical Dome Light**



#### **Paul Atkins Signature Series**



This elliptical dome light features a chrome plated die cast bezel and a frosted plastic lens. Measures 4-1/2" long by 2" wide and is 3/4" deep.

# **Round Dome Lights**



#### Light With Switch Will Not Work With Door Jam Switches

Chrome bezel and frosted white glass lens 4-7/8" O.D. X 3/4" (above headliner). Light without switch can be wired to headlight switch and jam switches (with relay) so it comes on through the ground circuit. Dome light with switch controls the power wire so it can only be turned on and off by the switch.

Without Switch	VIN A-13771 \$45.95
With Switch	VIN A-13771-WS \$52.95



# Interior Lights

Aluminum interior lights can be used in the doors panels, kick panels or wherever you want a classy interior light. All expertly polished.

	2 White Lenses		White & Red Lens	
Oval	BLT 60320\$38.95		BLT 60420\$38.95	
Rectangular	BLT 60120\$38.95	J	BLT 60220\$38.95	
Oval = 4" X 1-3/4" X 1-1/2" Deep / Rect. = 3-5/8" X 1-1/2" X 1-1/4" Deep				

# **Courtesy Light Kit**





Kit connects two under dash courtesy light sockets to your headlight switch and door jam switches. Includes sockets with mounting bracket and terminals for bullet, blade or screw type door jam switches. Complete instructions included but not bulbs not included.

# **Bright Blue Illuminator LED**



**StreetWorks** A little LED that's bright enough to use for illumination. Pale blue color provides a nice hue at night. Use for lighting up your glove box, ash tray or to add accent lighting. Very small size snap into a .156" hole or just RTV in place. NOTE: This LED is too bright for use as an indicator light!

One Hundred Fourteen 3904 Miles Rd. / Sachse, TX. 75048